Terminal block type/Cable type

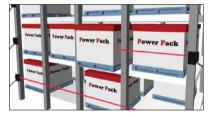


# Universal voltage type that allows selection of connection types

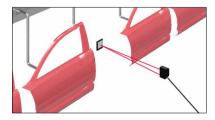
- Longest in class Sensing distance: 70 m
- Uses a red LED for the light source. Easy adjustment of light axis even over long distances
- Universal voltage types are available as terminal block types and cable types
  - DC power types are also available as connector types



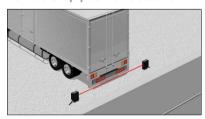
#### **Protrusion detection in** automated warehouses



#### **Automobile door detection**



Vehicle stop position detection



## **Selection table**

Туре		Shape	Sensing distance	Connection type	Model
Universal voltage	Through- beam		70 m	Terminal block type	V4T-7000
				Cable type	V3T-7000
	Retro- reflective		0.04	Terminal block type	V4R-1200
			0.01 to 12 m	Cable type	V3R-1200
	Diffuse- reflective	\	Terminal block type	V4D-200	
			U.U1 to 2 m	Cable type	V3D-200

	Туре	Shape	Sensing distance	Connection type	Model	
	туре				NPN type	PNP type
	Through- beam		70 m	Terminal block type	V4T-7000N	V4T-7000P
				Cable type	V3T-7000N	V3T-7000P
				Connector type	V3T-7000CN	V3T-7000CP
Je.	Retro- reflective		0.01 to 12 m	Terminal block type	V4R-1200N	V4R-1200P
) power				Cable type	V3R-1200N	V3R-1200P
DC				Connector type	V3R-1200CN	V3R-1200CP
	Diffuse- reflective		0.01 to 2 m	Terminal block type	V4D-200N	V4D-200P
				Cable type	V3D-200N	V3D-200P
				Connector type	V3D-200CN	V3D-200CP

• For the connector type, please purchase an optional DOL-1204-G02M connector cable.

## **Options/Accessories**

Reflector Standard (included)

 $60.9 \times 50.9 \text{ mm}$ 

V-61



Small type V-42 Sensing distance: 0.01 to 4.8 m  $42 \times 35 \text{ mm}$ 

Connector cable Straight

DOL-1204-G02M


M12, 4-pin connector cable Cable length: 2 m \*5 m and 10 m cables are separately available.



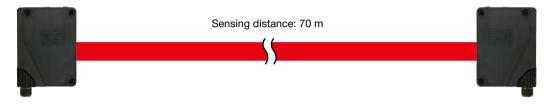
## Longest in class Sensing distance: 70 m

Achieves 70 m sensing distance as a through-beam type. Expanded long range detection applications.

#### Conventional models



V3T-7000□. V4T-7000□



Easy adjustment of light axis

## **Employs red LED for light source (all models)**

Uses a red LED for the light source for which light axis adjustments are possible even over long distances. Makes it possible to save time on installation. Also possible to see the detection point in the case of short distances.



Terminal block type / Cable type / Connector type (DC power types only)

## Possible to select from three connection types

Three types are available: A terminal block type which allows the connection of various cables, a cable type which doesn't require the separate preparation of cables, and a connector type which doesn't require rewiring when changing sensors. Select the most suitable model. (Connector type is for DC power types only)

Terminal block type



Internal terminal block





Photoelectric Sensors

Specialized Photoelectric Sensors

Laser Displacement Sensors

> Universal Voltage

> > V2

V3, V4

V

PTEX

**Specifications** 

# Photoelectric Sensors

#### Photoelectri Sensors

Specialized Photoelectric Sensors

Laser Displacement Sensors

> Universal Voltage

> > ٧2

V3, V4

V

Type		Universal voltage type			
	Туре	Through-beam type Retro-reflective type		Diffuse-reflective type	
Mod	Terminal block type	V4T-7000	V4R-1200	V4D-200	
IVIOC	Cable type	V3T-7000	V3R-1200	V3D-200	
Sensing distance		70 m	0.01 to 12 m <sup>*1</sup>	0.01 to 2 m <sup>2</sup>	
Ligh	t source	Red LED			
Res	oonse time	15 ms or less			
Hyst	teresis	_ 20% or less			
Dist	ance adjustment	1-turn potentiometer			
India	cators	Output indicator: orange LED, Stability indicator: green LED			
Con	trol output	Relay × 1C <sup>-3</sup> 240 VAC / 30 VDC, 3 A or less (load resistance)			
Output mode		Fixed to Light ON			
	nection type	Terminal block type: Applicable cable outer diameter: ø4 to 8, Cable type: Cable length: 2 m, ø6.3			
Rating	Supply voltage	24 to 240 VDC ±10%, 24 to 240 VAC ±10% 50/60 Hz			
Rai	Power consumption	4 VA or less	2.5 VA or less		
Applicable regulations		EMC directive (2004/108/EC), Low voltage directive (2006/95/EC)			
Applicable standards		EN 60947-5-2			
Con	npany standards	Noise resistance: Feilen Level 3 cleared			
ल	Ambient temperature/humidity	-25 to +55°C (no freezing) / 35 to 85% RH (no condensation)			
Environmental resistance	Ambient illuminance	Sunlight: 10,000 lx or less, Incandescent lamp: 3,000 lx or less			
onristal	Vibration resistance	10 to 55 Hz; double amplitude 1.5 mm; 2 hours in each of the X, Y, and Z directions			
resi	Shock resistance	Approx. 50 G (500 m/s <sup>2</sup> ); 3 times in each of the X, Y, and Z directions			
ш	Degree of protection	IP67			
Material		Housing: ABS (glass fiber filled, fire resistant), Front cover: Polycarbonate (retro-reflective type is PMMA)			
Weight without cable		Through-beam type emitter: Approx. 70 g Other: Approx. 85 g			

<sup>\*1.</sup> With the V-61 reflector \*2. Using a 200 × 200 mm white sheet of paper.

Mounting bracket Reflector: V-61

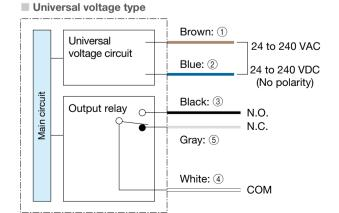
• Specifications are subject to change without prior notice for product improvement purposes.

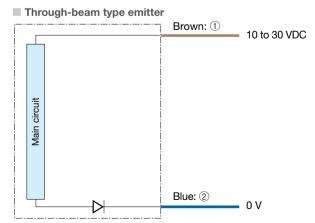
Mounting bracket

• Products certified for the Chinese CCC compulsory certification system also available. Contact us for details.

## **Output circuit diagram**

Included accessories





Mounting bracket



<sup>\*3.</sup> When driving the inductive load (with an induction valve, electromagnetic contactor, etc.) through the relay connection point, please use a noise absorption device (surge absorber).

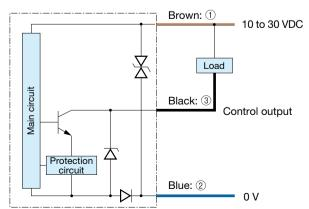
<sup>\*</sup>For the universal voltage type, add 24 to 240 VAC / VDC to the brown wire and blue wire. (No polarity)

Type			DC power type			
	Туре		Through-beam type	Retro-reflective type	Diffuse-reflective type	
		Terminal block type	V4T-7000N	V4R-1200N	V4D-200N	
		Cable type	V3T-7000N	V3R-1200N	V3D-200N	
Madal		Connector type	V3T-7000CN	V3R-1200CN	V3D-200CN	
Model	PNP	Terminal block type	V4T-7000P	V4R-1200P	V4D-200P	
		Cable type	V3T-7000P	V3R-1200P	V3D-200P	
		Connector type	V3T-7000CP	V3R-1200CP	V3D-200CP	
Sensir	Sensing distance		70 m	0.01 to 12 m <sup>*1</sup>	0.01 to 2 m <sup>2</sup>	
Light source			Red LED			
Respo	nse tim	e	0.5 ms or less			
Hyster	resis		_ 20% or less			
Distance adjustment			1-turn potentiometer			
Indica	tors		Output indicator: orange LED, Stability indicator: green LED			
Contro	ol outpu	t	NPN/PNP type Open collector Max. 100 mA/30 VDC			
Outpu	t mode		Light ON / Dark ON selection switch			
Conne	ection ty	/pe	Terminal block type: Applicable cable outer diameter: ø4 to 8, Cable type: Cable length: 2 m, ø3.8, Connector type: M12, 4-pin			
Rating	Supply voltage		10 to 30 VDC, including 10% ripple (p-p)			
H Bat	Power consumption		35 mA or less			
Applic	able re	gulations	EMC directive (2004/108/EC)			
Applic	able sta	andards	EN 60947-5-2			
Comp	any sta	ndards	Noise resistance: Feilen Level 3 cleared			
<u>a</u> 4	Ambient temperature/humidity		-25 to +55°C (no freezing) / 35 to 85% RH (no condensation)			
Environmental resistance	Ambient illuminance		Sunlight: 10,000 lx or less, Incandescent lamp: 3,000 lx or less			
vironment esistance	Vibration resistance		10 to 55 Hz; double amplitude 1.5 mm; 2 hours in each of the X, Y, and Z directions			
resi	Shock r	esistance	Approx. 50 G (500 m/s²); 3 times in each of the X, Y, and Z directions			
ш [	Degree of protection		IP67			
Material			Housing: ABS (glass fiber filled, fire resistant), Front cover: Polycarbonate (retro-reflective type is PMMA)			
Weight without cable			Through-beam type emitter: Approx. 70 g Other: Approx. 85 g			
Included accessories			Mounting bracket	Mounting bracket Reflector: V-61	Mounting bracket	

- \*1. With the V-61 reflector \*2. Using a  $200 \times 200$  mm white sheet of paper.
- Specifications are subject to change without prior notice for product improvement purposes.

## **Output circuit diagram**

#### ■ NPN output type



#### ■ Connector type

(Pin configuration) Sensor side Connector cable side





- ① 10 to 30 VDC ② 0V
  - 3 Control output4 –

#### Connecting

■ 1 to 4 are connector pin No.

#### Notes

- When using a switching regulator for the power supply, be sure to ground the frame ground terminal.
- Avoid wiring in parallel with or in the same piping as high-voltage wires or power lines. Doing so may lead to malfunctions caused by noise. Also, shorten the power supply and signal wires as much as possible.
- Avoid using the transient state while the power is on (approx. 100 ms).



## Photoelectric Sensors

Specialized Photoelectric Sensors

Laser Displacement Sensors

> Universal Voltage

> > V2

V3, V4

V

## **Dimensions**

Sensor (Unit: mm)

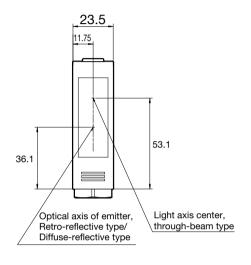
■ Terminal block type

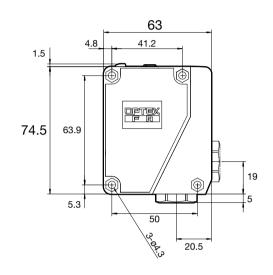
Light ON / Dark ON selection switch (equipped on DC power type)

Output indicator (orange)

Stability indicator (green)

Distance adjustment





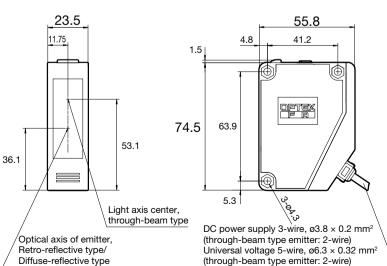
■ Cable type

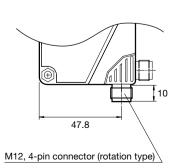
Light ON / Dark ON selection switch
(equipped on DC power type)

Output indicator (orange)

Stability indicator (green)

Distance adjustment







(Unit: mm)

Laser Displacement Sensors

Universal Voltage

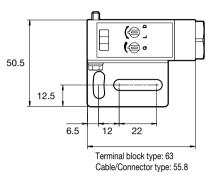
V2

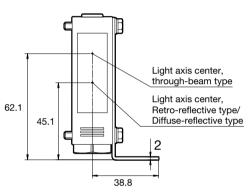
V3, V4

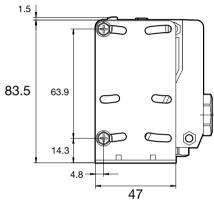
V

### **Mounting bracket**

**■** Floor-mounted

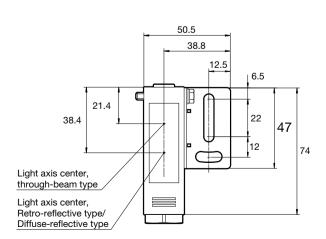


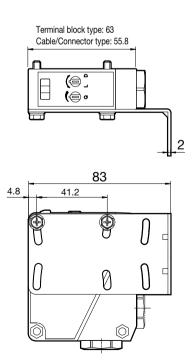




#### **Mounting bracket**

■ Wall-mounted







Laser Displacement Sensors

Universal Voltage

V2

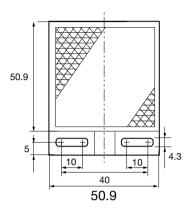
V3, V4

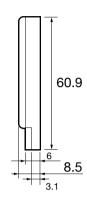
V

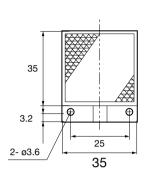
## **Dimensions**

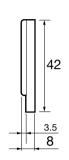
(Unit:mm) Reflector

■ V-61: Standard type reflector (included with retro-reflective type) ■ V-42: Small reflector (optional)



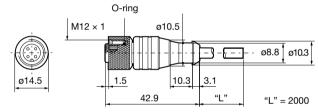






#### Connector cable (optional)

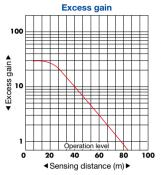
■ DOL-1204-G02M

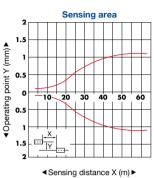


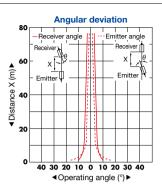
Cable section material: PVC, Conductor cross-section: 4-wire  $\times$  0.25 mm<sup>2</sup>

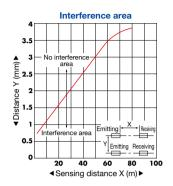


#### V3T-7000 / V4T-7000

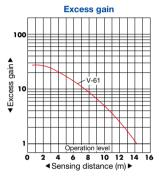


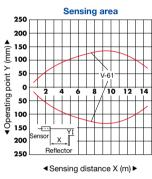


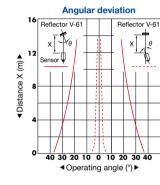


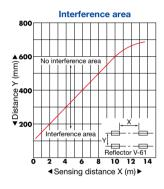


#### V3R-1200□/V4R-1200□

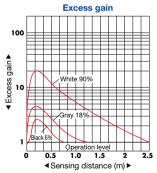


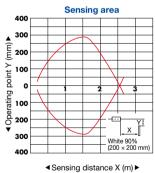


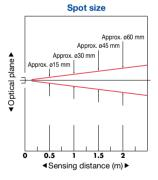


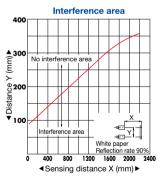


#### V3D-200□/V4D-200□









Photoelectric Sensors

Specialized Photoelectric Sensors

Laser Displacement . Sensors

Universal Voltage

V2

V3, V4

V